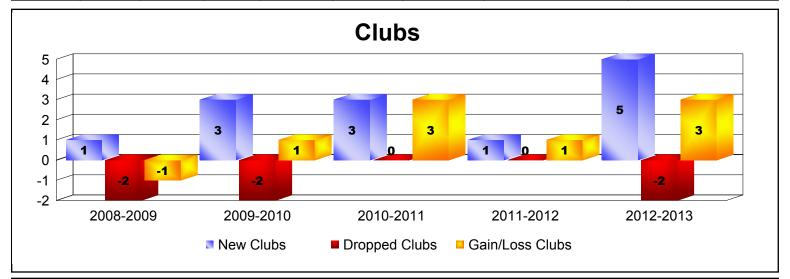
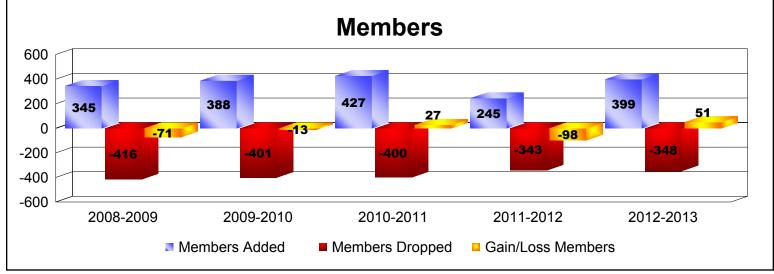
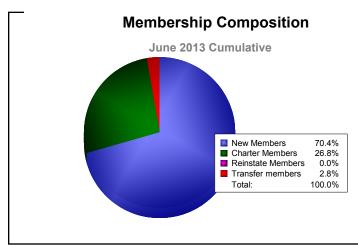
District 333 C

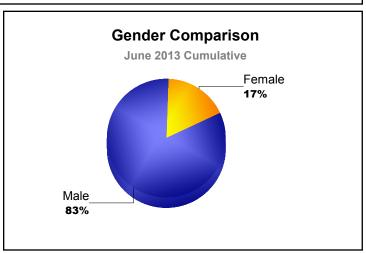
As of June 2013 Cumulative

Year	New Clubs	Dropped Clubs	Gain/ Loss Clubs	New Members	Charter Members	Reinstate Members	Transfer Members	Total Member Added	Total Members Dropped	Gain/ Loss Members
2008-2009	1	-2	-1	281	45	12	7	345	-416	-71
2009-2010	3	-2	1	310	65	4	9	388	-401	-13
2010-2011	3	0	3	334	87	2	4	427	-400	27
2011-2012	1	0	1	213	24	4	4	245	-343	-98
2012-2013	5	-2	3	281	107	0	11	399	-348	51
Average	3	-1	1	284	66	4	7	361	-382	-21









MBR0065 Page 1 of 1 9/12/2013 11:20:05AM